CMP: ₹15.00



October 5, 2016

Stock Details

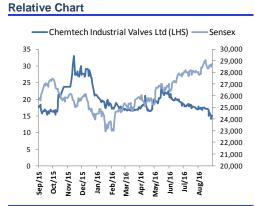
BSE code	537326
BSE ID	CHEMTECH
Face value (₹)	10.00
No of shares (m)	11.5
Market cap (₹ m)	172.3
30 days avg. daily vol (No)	2,933.3
Free float (₹m)	74.1

Stock performance (%)

	1M	3M	12M
Absolute	-0.3%	-6.3%	17.2%
Rel. to Sensex	1.7%	-9.5%	10.6%

Shareholding Pattern* (%)			
Promoters	Flls	Dlls	Others
56.75%	0.0%	0.0%	43.25%

*As of March 2016



Source: Bloomberg

Annual result review – March 2016

Chemtech Industrial Valves Ltd total income increased 15.5% on YoY basis to ₹391.9 million in FY16 from ₹339.4 million in FY15.

EBITDA margins stood at 1.7% in FY'16 compared to negative margins in FY'15.

The company reported a net loss of ₹28.1 million or ₹(2.45) per share for FY'16 compared to a loss of ₹37.8 million or ₹(3.29) per share in the prior fiscal year.

Table1: Key Financials*

(Y/e March)	FY'14	FY'15	FY'16
Total Income	321.94	339.42	391.93
YoY Growth (%)	NA	5.4%	15.5%
EBITDA	16.66	(3.47)	6.74
EBITDA Margin	5.2%	-1.0%	1.7%
Dep. & Amor	8.27	12.85	12.26
EBIT	8.39	(16.32)	(5.52)
Interest	22.22	19.60	21.38
PBT	(13.83)	(35.92)	(26.90)
ТАХ	2.83	1.91	1.27
Net Profit	(16.65)	(37.83)	(28.17)
Net Profit Margin	-5.2%	-11.1%	-7.2%
EPS (₹)	(2.47)	(3.29)	(2.45)

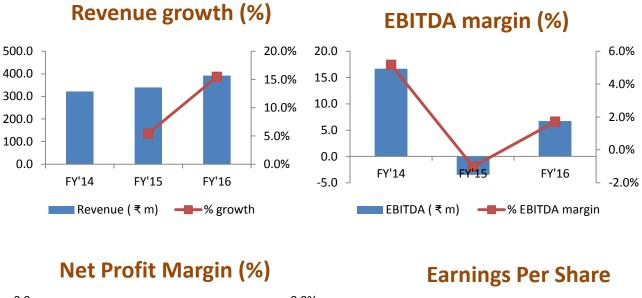
Source: Company, Karvy Investment Advisory

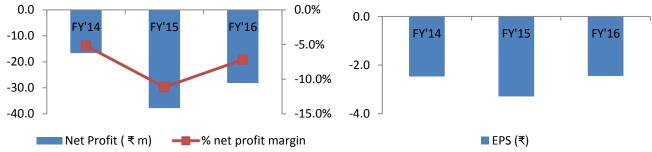
*All figures are in ₹ millions except per share data





Financial Snapshot





Source: Karvy Investment Advisory

DISCLAIMER

Karvy Investment Advisory Services Ltd (KIASL), an entity of the Karvy Group, has taken utmost care to ensure accuracy and objectivity while writing this report based on publicly available information or from sources considered reliable. However, neither the accuracy nor completeness of information contained in this report is guaranteed. Opinions expressed herein are our current opinions as on the date of this report. Nothing in this report can be construed as either investment or any other advice or any solicitation, whatsoever. The subscriber/user assumes the entire risk of any use made of this report or data herein. KIASL specifically states that it or any of its entities or employees do not have any financial liabilities whatsoever to the subscribers / users of this report. This report is for personal information of the authorized recipient in India only. This report or any part of it should not be reproduced or redistributed or communicated directly or indirectly in any form to any other person or published or copied for any purpose.

DISCLOSURE

Please refer to our detailed disclaimer mentioned on the last page of the initial report on this company.

PUBLISHED BY

KIASL is a part of the Karvy Group, a premier integrated financial services provider. We offer a wide array of investment advisory services including Comprehensive Financial Planning, Wealth Review and Investment Strategy services, Equity Review and Investment Strategy, Mutual Fund Review and Investment Strategy, Wealth Advice Package, and Wealth Planning for Retired Individuals.

Head Office: 46, Avenue 4, Street No.1, Banjara Hills, Hyderabad, 500034, Telangana, India. Tel: +91-40-23312454 |www.karvy.com|

